



Community Health Needs Assessment 2022

Gilmer County, WV

Stonewall Jackson Memorial Hospital/ Gilmer County Health Department Community Health Needs Assessment 2022

Table of Contents

Executive Summary	Page 3
PHASE I Gilmer County Health Rankings Gilmer County Demographics Gilmer County Education West Virginia Demographics/Causes of WV Deaths Polysubstance Abuse in WV WV Behavioral Risk Factors Other WV Health Highlights	Page 4 Page 5-6 Page 7 Page 7 Page 8 Page 8 Page 9-12 Page 13
PHASE II Survey Results	Page 14-31
PHASE III Focus Group Strategies	Page 30-31 Page 32-33

Executive Summary for Mon Health Stonewall Jackson Memorial Hospital and

Gilmer County Health Department's Community Health Needs Assessment

Two leading healthcare organizations have completed a community health needs assessment (CNHA) for Gilmer County that began with a healthcare needs survey in the winter of 2022. The Mon Health Stonewall Jackson Memorial Hospital Communications Department designed the CHNA in three phases – a compilation of federal, state, and local information, and statistics, followed by an online survey, and concluding with focus groups. The report concludes with strategies for each of the three concerns.

Mon Health Stonewall Jackson Memorial Hospital (SJMH) and the Gilmer County Health Department (GCHD) conducted the assessment to identify and prioritize community health needs each organization can use to better serve their Gilmer County, West Virginia regional service area.

Mon Health SJMH is a 70-bed, not-for-profit, acute care hospital. The facility has a number of physicians on staff, including orthopedic surgeons, obstetrician/gynecologist, pulmonologist, urologist, internists, general surgeon, cardiologist, and family practitioners.

The mission of the Gilmer County Health Department is "to protect, promote, and maintain the health of the entire population of Gilmer County." This is accomplished by providing a healthier and safer environment, promoting healthier lifestyles, and providing services (i.e., immunizations, pediatric services, etc.) which will improve the health of citizens of the county, resulting in less illness, better overall health, and greater longevity of life.

Based on information provided by the Robert Wood Johnson Community Roadmap, Gilmer County ranks 5th in health outcomes of 55 counties in West Virginia for 2022 and 40th in Health Factors. Health outcomes represent how healthy a county is right now. The Factors reflect the physical and mental well-being of residents through measures representing the length and quality of life typically experienced in the community. Health factors represent things that, if modified, can improve length and quality of life. They are predictors of how healthy our communities can be in the future. The four health factor areas in the model include Health Behaviors, Clinical Care, Social & Economic Factors, and Physical Environment.

Other data suggests that in general West Virginians have poorer health in several areas including higher rates of obesity, cancer, diabetes, high blood pressure, and asthma to name a few. Another problem indicator is the CDC's Adverse Childhood Experience (ACEs) score for West Virginia, which is high, indicating one's statistical chance of suffering from a range of psychological and medical problems like chronic depression, cancer, or coronary heart disease.

The online survey in 2022 found that the overwhelming concerns of area residents were: drug usage, obesity, mental health, heart disease, and diabetes in this order. In the 2013 CHNA, the major concern was obesity, but as the drug epidemic has flourished, the major concern for people is drug abuse.

Suggestions in the third component of the CHNA were voiced by a focus group held at the Gilmer County Senior Center in May 2022 with community leaders to discuss health issues identified in the surveys and research. Mon Health SJMH and Gilmer County Health Department have spent many years providing health education and screenings. Both entities have been involved in efforts to combat obesity. However, combatting drug abuse is a more difficult area to attack. The focus group meeting determined some very positive ongoing projects in the county and brought forth some positive suggestions, which will be considered. The section also explains how the CHNA will be distributed to the public.

Phase One Information on Gilmer County and WV Residents

Gilmer County History and Geography

Gilmer County was created by an act of the Virginia General Assembly on February 3, 1845 from parts of Lewis and Kanawha counties. It was named in honor of Thomas Walker Gilmer (1802-1844). The county has rich Civil War history, as well as deep roots in the Little Kanawha River, Oil and Gas, and is home to Glenville State College. The central West Virginia region is steeped in long-standing tradition and culture. From the annual Folk Festival and hometown July fireworks display to the presentation of local art collections, Gilmer County offers a strong presentation of Appalachian life, in the past, present, and future.

Featuring the annual Folk Festival, Cedar Creek Fireworks Display, the largest art gallery in central WV, and the only full collection of the late Claude Kemper's hand-carved birds on public display, Gilmer County's culture is deep rooted, and admirable. Residents can experience miles of hiking trails, or by paddling a boat across the lake. Residents can bring their own boat or canoe and traverse the waters of The Little Kanawha River using one of five public stream access sites.

According to the U.S. Census Bureau, the county has a total area of 340 square miles (880 km²), of which 339 square miles (880 km²) is land and 1.6 square miles (4.1 km²) (0.5%) is water.

First Phase

Poor or fair health	26%	23-29%	24%	14%	
Poor physical beat the apshering the Robert Wood Johnson Com	of guentitat	ve in formatio n w	ith da fa gorovide	ed by ⊛₄ ≄ariet	y of resources such as
Poor County Healt					
Low birth weight	7%	5-10%	9%	6 .0%	
Health Factors					40
Health Behaviors					28
Adult smoking	27%	24-30%	27%	16%	
Adult obesity	37%	26-49%	38%	26%	
Food environment index	7.9		6.9	8.7	
Physical inactivity	21%	14-29%	28%	19%	
Access to exercise opportunities	31%		59%	91%	
Excessive drinking	14%	14-15%	14%	15%	
Alcohol-impaired drinking death	33%	15-51%	25%	11%	
Sexually transmitted infections	174.9		198.2	161.2	
Teen birth rate	20	14-27	31	12	
Clinical Care					46

Uninsured	8%	6-9%	8%	6%	
Primary care physicians	2,680:1		1,280:1	1,030:1	
Dentists**	8,010:1		1,760:1	1,210:1	
Mental Health Providers	2,610:1		730	270	
Preventable hospital stays	8,534		5,743	2,565	
Flu vaccinations	37%		42%	55%	
Mammography screening	33%		39%	51%	
Social & Economic	Factors	· · · · · · · · · · · · · · · · · · ·	· · · · · ·	· · · · · · · · · · · · · · · · · · ·	39
High school graduation**	85%	81-89%	87%	94%	
Some college	46%	37-55%	56%	73%	
Unemployment	6.8%		4.9%	2.6%	
Children in poverty	21%	12-30%	21%	10%	
Income inequality	4.8	3.5-6.1	5.0	3.7	
Children in single-parent households	24%	11-37%	25%	14%	
Social associations	7.5		13.0	18.2	
Violent crime rate	249		330	63	
Injury deaths	69	46-100	124	59	
Physical Environment					6
Daily fine particulate matter	7.4		7.8	5.2	
Drinking water violations	No				
Severe housing problems	10%	6-14%	11%	9%	
Driving alone to work	82%	77-87%	82%	72%	
Long commute-driving alone	46%	36-56%	33%	16%	

The following is the pertinent information from the Rankings Roadmaps.

Explanation of Information

The first entry for the County Health Ratings - premature death - is based on life lost before age 75 per 100,000 population. Other entries are self-explanatory until the reader finds the percentages for mammography screening. These numbers are based on individuals who are Medicare insured but do not take advantage of those screenings. 51% of Americans, 39% of West Virginians, but only 33% of Gilmer County women, took advantage of mammography testing. Adult obesity is slightly higher than the West Virginia average of 37%. The trend for children in poverty in the county has risen as much as the state and national averages, but is higher than either of those at almost 27% of our children living in poverty.

Gilmer County Age, Health Providers and Cost, Income - 2022

Gilmer WV County	
---------------------	--

Demographics		
Population	7,811	1,784,787
% below 18 years of age	14.6%	20.0%
% 65 and older	18.1%	20.9%
% Non-Hispanic African American	10.2%	3.5%
% American Indian and Alaskan Native	.9%	.3%
% Asian	.8%	.9%
% Native Hawaiian/Other Pacific Islander	.1%	0%
% Hispanic	5.5%	1.8%
% Non-Hispanic white	81.6%	91.8%
% not proficient in English	1%	0%
% Females	40.6%	50.5%
% Rural	60.7%	51.3%
Healthcare Providers		
Mental health providers	2,600:1	830:1
Uninsured adults	9%	10%
Uninsured children	3%	3%
Other Factors		
Median household income	\$41,600	\$49,200
High housing costs	8%	10%
Children eligible for free lunch	48%	52%
Homicide rate		5

Education in Gilmer County, WV The Gilmer County statistics are below and were obtained from <u>https://www.towncharts.com/West-</u> <u>Virginia/Education/Gilmer-County-WV-Education-data.html</u>. Education has impact on many health factors

such as smoking, obesity, etc.

No Schooling	1%
Less than High School	14.8%
High School or GED	47%
Some College or Associates Degree	20.2%
Bachelor Degree or higher	17%

The Gilmer County Board of Education provides two elementary schools, a high school and a career center for students. The County is fortunate to have an association with Glenville State College, located in Glenville.

West Virginia Demographics

According to 2021 US Census Bureau estimates, West Virginia is comprised of 49.5% males and 50.5 females. Twenty percent of the population is over age 65; 20.1% is under age 18, and 5.2% are children under 5 years. West Virginia has a primarily white population (93.5%) with the remaining residents Black or African-American (3.6%), Asian (0.8%), or another race (2.2%). Eighty-seven percent of West Virginia residents have attained a high school education or above. Twenty-one percent of persons age 25 years+ have a bachelor's degree or higher. Life expectancy is 74.5 years, one of the lowest in the country

According to the CDC Leading Causes of Death in West Virginia are

- 1. Heart Disease
- 2. Cancer
- 3. Accidents
- 4. Chronic Lower Respiratory Diseases
- 5. COVID-19
- 6. Diabetes
- 7. Stroke
- 8. Alzheimer's Disease
- 9. Kidney Disease
- 10. Influenza/Pneumonia

WV Polysubstance Abuse

Over 250 responses to our survey conducted for this Community Assessment, noted drug addiction is the most pressing problem facing both Gilmer and Lewis County. Though the southern part of the state has seen the worst of this epidemic, every county has had serious issues with it.

In 2020, according to the CDC, West Virginia had the most deaths per 100,000 people at 81.4, the next closest was Kentucky with 49.2 deaths per 100,000 people. No state has been as profoundly affected by the substance use epidemic as West Virginia. For several years, West Virginia has led the nation in age-adjusted drug overdose death rates. From 2014 to 2017, the drug overdose death rate in West Virginia increased from a rate of 35.5 per 100,000 to 57.8 per 100,000, far exceeding any other state in the nation. The substance use epidemic in West Virginia also increases other related health risks such as infectious diseases, liver disease and Neonatal Abstinence Syndrome (a condition in which babies withdraw from opioids they were exposed to during pregnancy). Substance use, particularly intravenous drug use, increases the risk of infectious diseases including hepatitis, human immunodeficiency virus (HIV), and endocarditis (infection of the heart valves).

Nationally, West Virginia ranks first for rates of hepatitis B and hepatitis C, both of which can lead to severe liver disease. Risk factors for hepatitis also increase risk for infection with HIV. The Centers for Disease Control and Prevention has identified 220 counties in the U.S. as "at risk" for HIV and/or hepatitis C outbreaks resulting from the substance use epidemic. West Virginia counties alone make up 28 (14%) of the nation's 220 top "at-risk" counties, and in recent years the state has seen HIV clusters emerge.2 If undiagnosed or untreated, HIV can lead to a range of infections and other health complications. Yet, linked into ongoing care, most individuals with HIV can now lead long and healthy lives. In addition, new preventive measures such as pre-exposure prophylaxis (HIV PrEP) are now available for those at risk.

https://dhhr.wv.gov/office-of-drug-control-policy/news/Documents/FINAL%20-%20West%20Virginia%202020 2022%20Council%20Substance%20Use%20Plan January%2020,%202020%20(as%20filed).pdf

West Virginia Behavioral Risk Factors-2018

Health Status

- West Virginia ranked 2nd highest nationally in the prevalence of general health of adults as either fair or poor.
- More than one-fourth of West Virginia adults (26.3%) considered their health to be either fair or poor.
- Fair or poor health was most common among groups of adults aged 55-64, those with less than a high school education, and those who have an annual household income of less than \$15,000.
- The prevalence of fair or poor health was highest in Boone, Fayette, Lincoln, Logan, McDowell, Mercer, Mingo, and Wyoming counties.
- West Virginia ranked 1st highest in the nation for the prevalence of poor physical health, poor mental health, and activity limitations due to poor physical or mental health.

Health Care Access

- The prevalence of no health care coverage among West Virginia adults aged 18-64 was at an all-time low of 9.3%, compared to 14.1% nationally.
- The prevalence of no health care coverage among those aged 18-64 was highest in Barbour and Logan counties.
- Nearly half of West Virginia adults have private insurance (45.1%), followed by Medicare (24.3%) and Medicaid (15.9%).
- Nearly one-fifth of all adults do not have a personal doctor or health care provider (19.5%).
- Approximately 14.6% of West Virginia adults could not afford needed medical care in the past year.
- More than one-fifth of West Virginia adults did not have a routine checkup in the past year (21.4%).

Weight Status

- The prevalence of obesity in West Virginia was 37.7%, which was 1st highest in the nation.
- The prevalence of obesity was significantly higher in Fayette, Logan, and McDowell counties than in the rest of the state.
- More than two-thirds (70.9%) of West Virginia adults were overweight or obese, the 2nd highest in the U.S.
- The prevalence of overweight or obese was highest among men, those aged 45-54, those with a high school education, and those with an annual household income of \$50,000-\$74,999.

Physical Activity

- More than one-fourth of West Virginia adults (28.5%) did not participate in leisure-time physical activity or exercise, which ranked West Virginia 11th highest in the nation.
- The prevalence of physical inactivity was significantly higher among females than males.
- Physical inactivity was highest among those aged 65 and older, those with less than a high school education, and those with annual household income of less than \$15,000.
- The prevalence of physical inactivity was significantly higher in Grant, Logan, McDowell, Mercer, Mingo, Webster, and Wyoming counties than the rest of the state.

Sugar-Sweetened Beverages

- More than one-fourth of West Virginia adults (28.8%) consume soda or pop on a daily basis.
- The prevalence of daily soda or pop consumption was highest among men, those aged 25-34, and those with less than a high school education.
- Nearly one in five West Virginia adults (19.1%) consume sugar-added beverages on a daily basis.
- The prevalence of daily consumption of sugar-added beverages was highest among males, those aged 18-24, and those with a high school education or less.
- Approximately 39.2% of West Virginia adults consume either soda, pop, or a sugar-added beverage on a daily basis.

Menu Labeling

- Nearly half of West Virginia adults (47.2%) use calorie information provided on menus.
- The prevalence of using calorie information on menus was highest among women, college graduates, and those with an annual household income of \$75,000 or more.

Cardiovascular Disease

- West Virginia ranked 1st highest in the nation in the prevalence of heart attack (7.5%) and coronary heart disease (8.0%).
- West Virginia ranked the 7th highest in the nation in the prevalence of stroke (4.4%).
- The overall cardiovascular disease prevalence was 1st highest in the nation at 14.6%.
- The prevalence of cardiovascular disease was highest among men, those aged 65 and older, those with less than a high school education, and those with an annual household income less than \$15,000.
- The prevalence of cardiovascular disease was significantly higher in Grant, Logan, McDowell, Mingo, and Wyoming counties than the state as a whole.
- More than half of West Virginia adults (50.8%) are currently watching or reducing their sodium intake.

Cancer

- Approximately 7.4% of West Virginia adults had ever had skin cancer and 8.1% had ever had some other type of cancer.
- About 1 in 7 West Virginia adults had been diagnosed with cancer, but were still living (14.0%), which ranked West Virginia the 3rd highest for overall cancer prevalence.
- Cancer prevalence was highest among adults aged 65 and older and those with an annual household income of \$25,000-\$34,999.
- Among cancer survivors, 35.4% received a written summary of all cancer treatments and 4.9% participated in a clinical trial.
- Among cancer survivors, 63.9% received instructions about routine cancer check-ups after treatment and 76.2% of those were written instructions.

Cancer Screening

- The prevalence of had a mammogram in the past 2 years among women aged 50-74 was 77.8%, similar to the U.S. prevalence.
- The prevalence of had a Pap test in the past 3 years among women aged 21-65 was 79.5%, similar to the U.S. prevalence.

- Among West Virginia men aged 40 and older, 52.9% discussed the advantages of the prostate specific antigen (PSA) test with a doctor, 31.8% discussed the disadvantages of the PSA test with a doctor, 52.5% had a doctor who recommended having the PSA test, and 42.7% had a PSA test in the past 2 years.
- Among adults aged 50-75, 10.0% had a Fecal Occult Blood Test (FOBT) test in the past year and 16.8% had a FOBT test in the past 3 years.
- Among adults aged 50-75, 63.3% had a colonoscopy in the past 10 years, similar to the U.S. prevalence.
- More than two-thirds of West Virginia adults aged 50-75 had at least one of the recommended colorectal cancer screenings (67.0%), which was similar to the U.S. prevalence.

Diabetes

- More than 1 in 10 West Virginia adults had diabetes (15.0%), which ranked West Virginia the 2nd highest nationally.
- The prevalence of diabetes was highest among those aged 65 and older, those with less than a high school education, and those with an annual household income of less than \$15,000.
- The prevalence of diabetes was significantly higher in Grant, Logan, McDowell, and Wayne counties than the state as a whole.
- Among West Virginia adults with diabetes, 24.3% had 2 or more A1C test in the past year and 48.0% have taken a diabetes self-management class.
- Approximately 11.0% of West Virginia adults had pre-diabetes.
- The prevalence of borderline or pre-diabetes was highest among those aged 65 and older and those with less than a high school education.

Diabetes Testing

- Among West Virginia adults who do not have diabetes, 62.9% have had a diabetes test in the past 3 years.
- The prevalence of had a diabetes test in the past 3 years was highest among those aged 65 and older, college graduates, and those with an annual income of \$25,000-\$34,999.

Arthritis

- More than 1 in 3 West Virginia adults had arthritis (38.9%), which ranked West Virginia 1st highest in the nation.
- Arthritis prevalence was highest among those aged 65 and older, those with less than a high school education, and those with an annual household income of less than \$15,000.
- The prevalence of arthritis was highest in Fayette, Logan, McDowell, Mingo, Nicholas, Wetzel, and Wyoming counties.

Comorbidities

- Approximately 1 in 6 West Virginia adults (17.3%) were both obese and had arthritis.
- About 1 in 6 West Virginia adults (14.8%) had arthritis and did not exercise.
- About 1 in 8 West Virginia adults (12.9%) were obese and did not exercise.
- About 1 in 11 West Virginia adults (9.2%) were obese and had diabetes.
- Approximately 1 in 20 West Virginia adults (5.3%) had both cardiovascular disease and diabetes.
- About 1 in 11 West Virginia adults (8.7%) were current smokers who had depression.

Respiratory Diseases

- Approximately 16.2% of West Virginia adults have ever been diagnosed with asthma and 11.8% of West Virginia adults currently had asthma.
- Women had significantly higher prevalence of both lifetime and current asthma than men.

- The prevalence of both lifetime asthma and current asthma was highest among those with less than a high school education and those with an annual household income of less than \$15,000.
- The prevalence of current asthma was significantly higher in Harrison and McDowell counties than the rest of the state.
- The prevalence of chronic obstructive pulmonary disease or COPD in West Virginia was 13.9%, which was 1st highest in the nation.
- The prevalence of COPD was highest among adults aged 55-64, those with less than a high school education, and those with an annual household income of less than \$15,000.
- The prevalence of COPD was significantly higher in Fayette, Lincoln, Logan, McDowell, Mercer, and Mingo counties than the rest of the state.

Tobacco Use

- Nearly one-fourth of adults (24.8%) currently smoke cigarettes every day or some days, which ranked West Virginia the 2nd highest nationally.
- The prevalence of current smoking was highest among those aged 25-34, those with less than a high school education, and those with an annual household income of less than \$15,000.
- The prevalence of current cigarette smoking was highest in Calhoun and Wyoming counties.
- Approximately 54.7% of current smokers had tried to quit smoking in the past year, which was the 46th highest (equating to 9th lowest) in the nation.
- West Virginia ranked the 2nd highest in the nation in the prevalence of smokeless tobacco use (8.5%) among adults.
- The prevalence of smokeless tobacco use was highest in Grant and Lincoln counties.
- The prevalence of respondents who currently use e-cigarettes was 4.7%, similar to the U.S. prevalence, and was highest among adults aged 18-24.

https://dhhr.wv.gov/hpcd/data_reports/pages/fast-facts.aspx

Health Promotion and Chronic Disease 350 Capitol Street, Room 514 ^{III} Charleston, WV 25301-3715 Ph: (304) 356-4193 Fx: (304) 558-155

Other Highlights of West Virginia's State of Health

The 2020 America's Health Rankings from the United Health Foundation found West Virginia to be unhealthiest state in the country. Other findings include:

Strengths

- Low prevalence of excessive drinking
- Low prevalence of high-risk HIV behaviors
- Low percentage of severe housing problems

Challenges

- High prevalence of multiple chronic conditions
- High prevalence of insufficient sleep
- High prevalence of cigarette smoking

Highlights

- Chlamydia increased 58% from 198.2 to 313.0 cases per 100,000 population between 2018 and 2019
- Adults who avoided care due to cost decreased 26% from 14.9% to 11.1% between 2018 and 2020
- Frequent mental distress decreased 15% from 20.6% to 17.5% of adults between 2019 and 2020

- CDC, HRSA and Trust for America's Health, 2019-2020
- CDC WONDER, Multiple Cause of Death Files, 2019

CDC, Behavioral Risk Factor Surveillance System, 2020

Phase Two Surveying

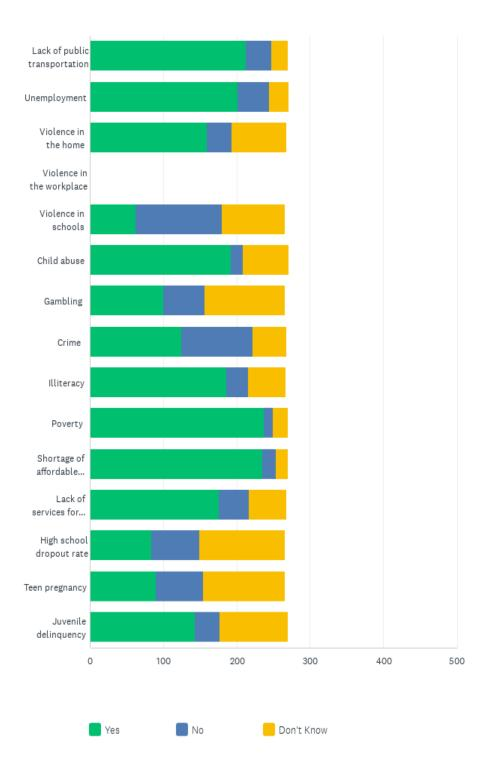
The second step of the Community Health Needs Assessment was to conduct a survey on health issues with public input leading the way. An online company, Survey Monkey, was used for an electronic survey. The survey was created by the Mon Health SJMH Marketing Department using samples from other health care agencies. There were 38 questions included in the survey, with emphasis on the public's health concerns.

Procedure for Local Survey Collection

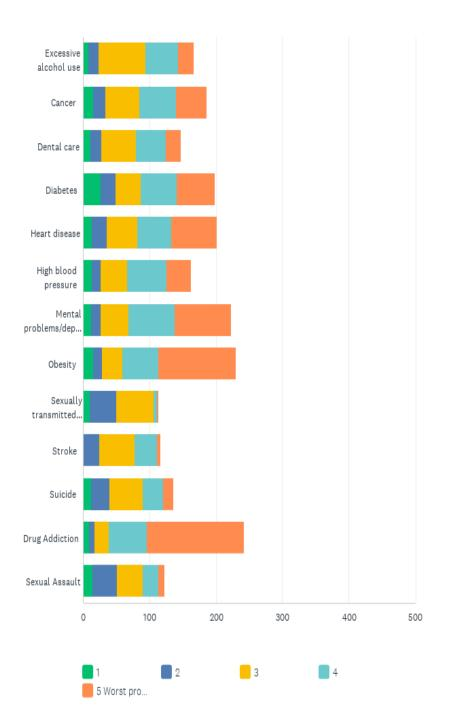
Two hundred and seventy people participated in the survey during the winter/spring of 2022. The SJMH Communications Department promoted the survey in the local newspaper with news stories, on the local radio station, on Facebook, and through email invitations. The majority of the respondents were female at 84.91% (225) with 15.09% male (40). The majority were married at 71.45% (192); single 20% (53), 5.66% widow(er) (15), and 1.89% (5) were living together. The questions were approved by both the Gilmer and Lewis County Health Departments. The health questions began with Question 5 and follow.

Q5 Please list the top three health problems in this area, naming the most pressing problem first.

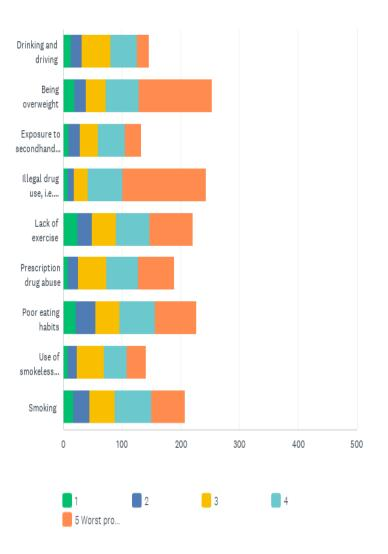
drug addiction obesity Lack exercise Obesity Smoking blood pressure Heart issues Asthma Depression good heart problems dental Drug use alcohol problems Mental Illness high blood pressure Obesity Heart COPD transportation Covid child Drug addiction diabetic Lack abuse Drug abuse cardiac diabetes Diabetes High Blood Cancer obesity diabetes heart Obesity health care mental health mental Drugs know heart disease patients Obesity Diabetes issues Addiction Medical health dental care obesity heart disease Arthritis Diabetes Heart Disease people Substance Abuse Anxiety hypertension options disease Nutrition Care primary care addiction obesity addiction obesity heart Substance use Q6 Please tell whether you believe the topics listed below are problems in this area?



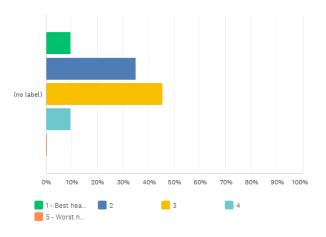
Q7 Below are some common health problems. Please rate on a scale from 1 to 5, with 5 being the worst problem in this area. You should mark only 5 items.



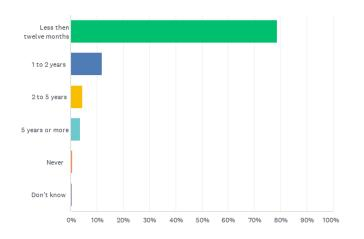
Q8 Below are various types of behavior that could affect one's health. Please rate the behavior on a scale of 1 to 5, with 5 being the biggest problem for this area. You should only have five items marked.



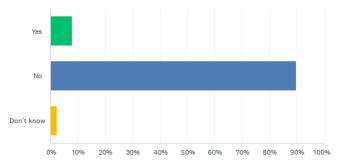
Q9 Rate your health from 1 to 5, with five being the worst health.



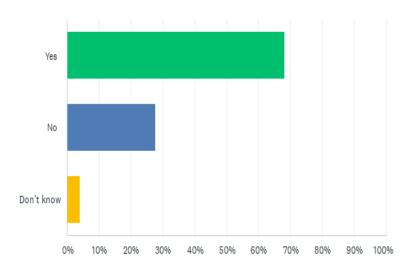
Q10 How long has it been since you visited a doctor for a routine checkup? (A routine checkup is a general physical exam, not an exam for a specific injury, illness, or condition.)



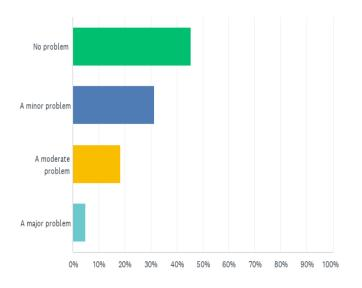
Q11 Do you have healthcare coverage through the Affordable Care Act (Obama Care)?



Q12 Do you consider your healthcare coverage "affordable" for your family?

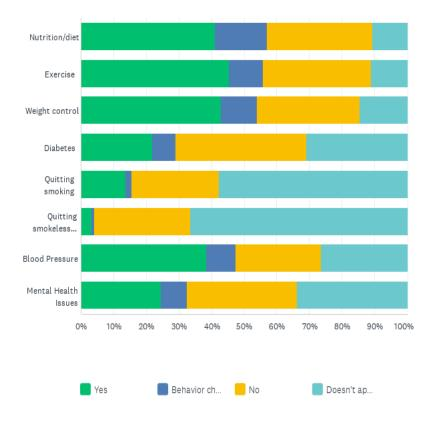


Q13 Because of financial considerations, has getting adequate care for you and your family been:

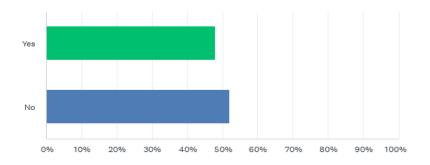


20

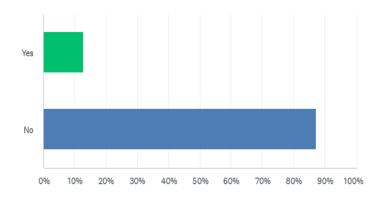
Q14 During the last three years, if your doctor or other health professional talked to you about any of the following please mark "yes", and please check those in which your doctor's comments actually changed your behavior.



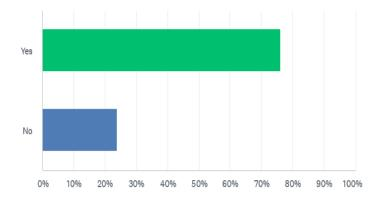
Q15 Do you or any family member suffer from mental health issues?



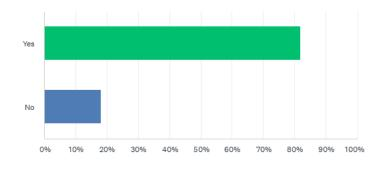
Q16 Do you believe there is adequate help for those who suffer from mental health issues?



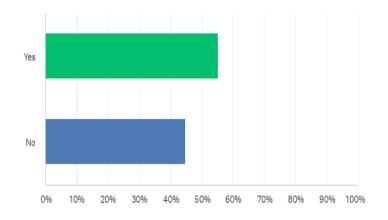
Q17 Do you visit a dentist regularly (at least once a year)?



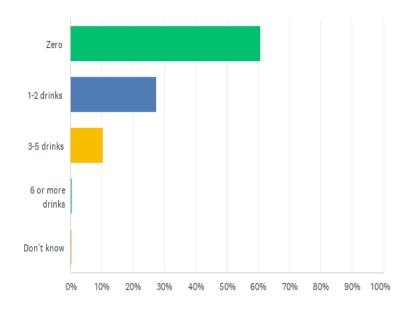
Q18 Do members of your household visit the dentist regularly?



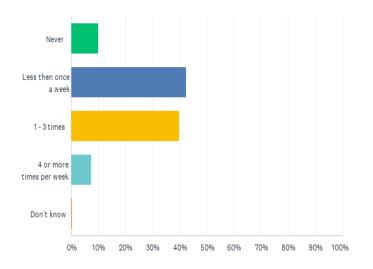
Q19 If you are employed, does your company have a health or wellness program that encourages healthy lifestyle choices?



Q20 On an average day, about how many sodas (Coke, Pepsi, etc.) or sweetened drinks such as Gatorade, Red Bull, or Sunny Delight, do you drink? Do not include diet sodas or sugar-free drinks. Please count a 12-oz. as one drink.

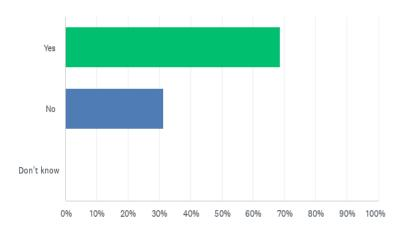


Q21 During an average week, how many times do you eat any food, including meals and snacks, from a fast food restaurant, like McDonalds, Taco Bell, Kentucky Fried Chicken or other similar places?

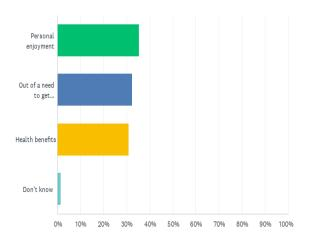


24

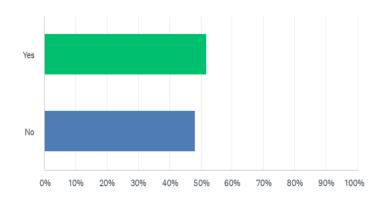
Q22 During the past month, did you participate in any leisure time or recreational activities such as walking, biking, gardening, or golf?



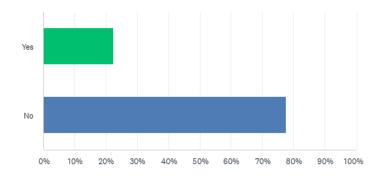
Q23 When you walk, is it normally for:



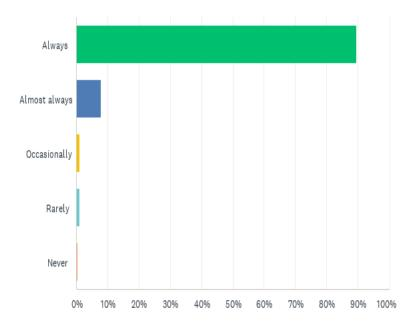
Q24 Have you volunteered in your community in the past 12 months ?



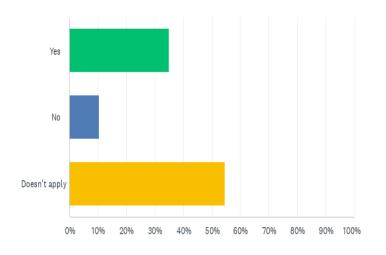
Q25 Do you want to volunteer in your community, but unsure how?



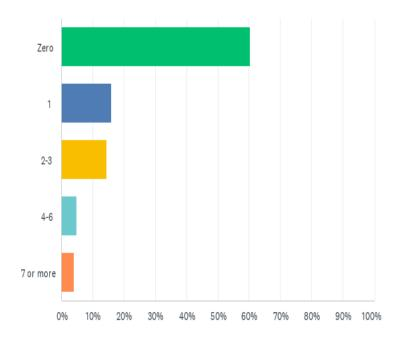
Q26 How often do members of your family use a seatbelt when riding in a car?



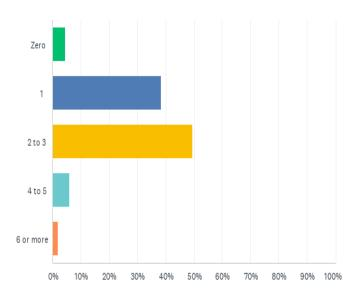
Q27 When riding a bicycle or ATV, do your children wear safety helmets?



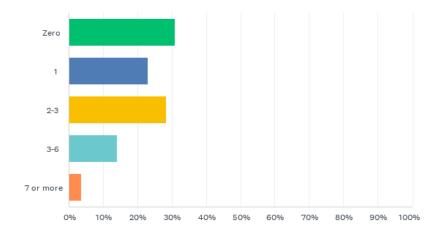
Q28 If you drink, how many drinks of alcoholic beverages do you have in a typical week? (A drink is one beer, or one cocktail)

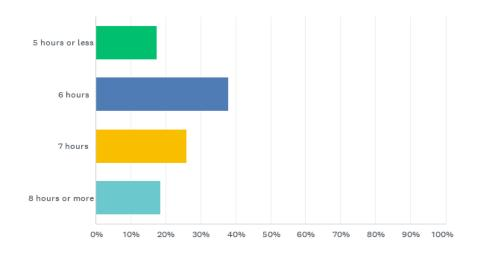


Q29 How many servings of fresh fruit or vegetables do you consume in a day? (a serving is a 1/2 cup)



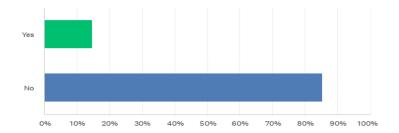
Q30 How many times a week do you engage in at least 30 minutes of strenuous physical activity?



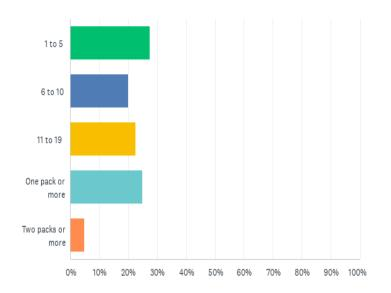


Q31 How many hours of sleep do you get each night?

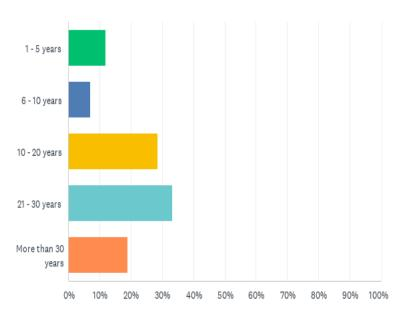




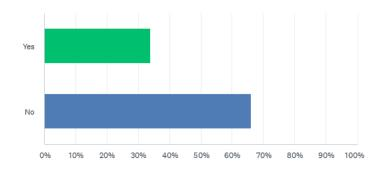
Q33 If you still smoke, on average, how many cigarettes do you smoke a day?



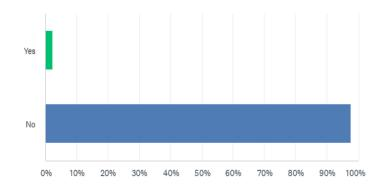
Q34 If you smoke, how many years have you smoked?



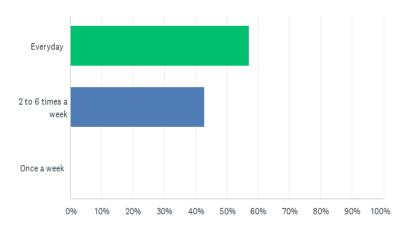
Q35 Have you smoked in the past, but have quit?



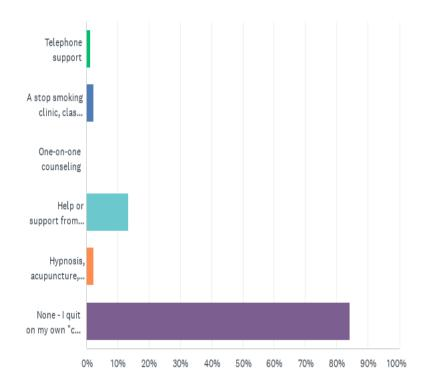
Q36 Do you use smokeless tobacco? If "yes", please answer the next question.



Q37 If you use smokeless tobacco, how often do you use it?



Q38 If you indicated that you once smoked, but quit. Thinking back to when you quit, which of the following did you find most helpful? (Check as many as apply)



As well highlighting the top five health concerns, there were other interesting results from the survey. A majority of respondents had been to a doctor in the past year. Around 30% of respondents considered healthcare as unaffordable with 5% considering the cost as a major problem. About half noted a mental health issue in their family and almost 90% saying there was not adequate help for those mental health problems. Many of the other questions indicated a healthier than average group of respondents who had a low smoking rate (15%); eating healthy; staying away from sugary drinks, and rarely eating at fast food restaurants.

Phase Three

Focus Group Concerns and Suggestions

The information for the Lewis County and Gilmer County Community Assessments began in the winter of 2022 and ended in May 2022, with the implementation of a Survey Monkey survey. 270 residents participated. This was the first phase of the Assessment. In May 2022, a staff member from Mon Health Stonewall Jackson Memorial Hospital coordinated focus groups in each county. Each of the focus group members were provided the Survey Monkey results and other national surveys on West Virginia health statistics. This assessment is the fourth one created by SJMH in cooperation with the Lewis County Health Department. This is the second that SJMH cooperated with the Gilmer County Health Department in creating an assessment for that County.

2022 Community Assessment Focus Group May 19, 2022 Gilmer County Senior Center

Twelve people attended representing the school system, senior center, Family Resource Network, a recovery center, and Minnie Hamilton Health Clinics. The following is a synopsis of the meeting.

ADDICTION CONCERNS

- There is a drinking problem at Glenville State College, but it is normalized because it is legal.
- Vaping is a big problem with younger people who do not see it as an issue.
- 25% of children are cared for by a grandparent, difficult to get grandparents involved because they fear getting their own children in trouble.
- Beginning in October 2022, there will be certifications required for Peer Recovery Coaches for addiction treatment, but the state is not ready for it.
- The Adverse Childhood Experience (ACEs) score for West Virginia is high indicating one's statistical chance of suffering from a range of psychological and medical problems like chronic depression, cancer, or coronary heart disease.
- The issue can be discussed but when children have poor role models at home, it is difficult to counteract the poor role models.
- Available beds/treatment is not the issue but whether a person really wants it.
- Seboxen is not good, and is meant for only one-day use.
- People in prison play the system to get out of jail to go into a program.

SUGGESTED ADDICTION SOLUTIONS:

- A 20-bed recovery center for men was opened recently in Glenville with half the beds in use
- Minnie Hamilton (the Calhoun County-based healthcare organization has several programs such as the SMART recovery program available.
- There are programs on the school level such as Too Good for Drugs; Second Step, or Red Ribbon.
- Better to have the policemen come into programs with children.

- Involving the parents/grandparents is important.
- There are a number of programs at the Federal Prison in Gilmer County.

OBESITY CONCERNS

- Gilmer County is a food dessert
- Transportation is a big problem, unfortunately Gilmer County tried to have a transport system which was not utilized
- Obesity linked to mental illness and substance usage

SUGGECTED OBESITY SOLUTIONS

Promoting the following:

- Farmers Market
- Meals on Wheels
- Community Resource Food Pantry
- Blizzard Boxes for Elderly
- Fitness facilities
- A TOPS group
- Pool available at the Mollohan Building
- Several Fitness facilities
- Disabled Veterans Transportation
- Sue Morris Sports Complex
- Playgrounds
- School-based health center at high school and elementary
- Walking trails

MENTAL HEALTH CONCERNS

- People are embarrassed to ask for help.
- Students needs mental health help but there is not enough staff.
- Pride/Shame are barriers.
- Not enough education on the issue
- No coping skills for children
- No connection to community, faith/God
- Not enough resources to deal with the issue
- High ACEs score in state. WV ranks 4 on a scale of ten for the ACEs scoring. Life expectancy drops by 15 years with a low score.
- Gilmer county has a rate of 5.8 poor mental health days compare to 3.8 days nationally, but only one mental provider for every 2,610 people while the national benchmark is 270 people for every provider.

SUGGESTED MENTAL HEALTH SOLUTIONS

- There is a Summit Center office for mental health issues available
- The office of WV Caring provides grief counseling

Ongoing Strategies for Health Concerns

Two hundred seventy individuals answered the question on common health problems, answered a scale of one to five, with five as the worst health problem. The top five concerns were:

Drug Addiction (60.83) Obesity (50.43%) Mental Health Issues (38.81%) Heart Disease (34%) Diabetes (29.8%)

The following is a breakdown of the detailed efforts Mon Health SJMH and the Health Department have currently developed to combat these issues.

Strategies for Combatting Drug Abuse

- A Recovery Center has opened in Glenville (Gilmer County) with a capacity for twenty residents. Currently ten men live there. It is a long-term (at least one year) program
- Minnie Hamilton Health Care (a Calhoun County healthcare organization which provides services in Gilmer County) offers a SMART Recovery Program. SMART Recovery is an international non-profit organization that provides assistance to individuals seeking abstinence from addiction. SMART stands for Self-Management and Recovery Training.
- Various non-profits have programs for schools such as Red Ribbon Week, Too Good For Drugs, Girl Scout programs
- Mon Health SJMH has opened a Medical Assistance Treatment (MAT) program for residents, along with the Mon Health System's Recovery Programs at each Mon hospital for substance usage addiction.

Strategies for Combatting Mental Health Issues

• There is a Summit Center Office for mental health in the community

Strategies for Combatting Obesity/Promoting Physical Activity

- Gilmer County residents have a number of opportunities for physical activities, including the WACO Center and various other locations.
- There are a variety of playgrounds and walking trails
- There is a school-based health center at the high school and elementary school
- Telehealth is available through Minnie Hamilton and Mon Health Stonewall Jackson Memorial Hospital
- Vibrant Senior Center offers

Strategies for Combating Cardiac Disease:

- The Gilmer County Health Department offers screenings on site
- The SJMH Cardiac Department participates with a local college and federal correction center to provide heart disease education.

Strategies for Combating Diabetes:

- SJMH conducts three comprehensive blood screenings each year two in the spring and one in the fall. This is done in cooperation with the Weston Rotary Club.
- The Health Departments provide very low-cost screenings for the public during office hours. For example, a customer can receive a blood glucose test, blood pressure, weight, and height screening for free. The nurse director can provide nutritional education for customers.
- SJMH trained a dietitian and nurse to conduct diabetes education classes

Collaborators on these screenings and strategies:

- American Cancer Society
- Central West Virginia Community Action
- Center for Organ Recovery and Education (CORE)
- Gilmer County Family Resource Network
- Gilmer County Senior Center
- Gilmer County Family Resource Network
- Lewis County Board of Education
- Partners in Health, Charleston, WV
- Saint Patrick School/Church
- Sharpe Hospital
- Stonewall Resort
- The HUB
- Try This Conference
- Weston Rotary Club
- West Virginia Caring
- West Virginia Department of Rehabilitation
- West Virginia University Extension Service

Distribution for Community Health Assessment Results:

The Mon Health Stonewall Jackson Memorial Hospital/Lewis County Health Department Community Health Assessment is available to all employees of both organizations. The publication is marketed in the local newspaper, on radio, and through Facebook. The publication is available in physician offices. The publication is posted on the Mon Health Stonewall Jackson Memorial Hospital website – www.stonewalljacksonhospital.com and the Health Department Facebook page. The results are made available at both the Health Departments and SJMH.